


Magnet Filter model CS Electromagnetic Separator model CG



Nippon Magnetics, Inc.

Electromagnetic Separator Model: CG

Fine iron powder from raw material!

Model CG is designed to remove fine iron powders from dry powdered materials to get the best results in food, chemical, plastic, ceramic, medical industries and many other.

- 1. Electro-magnetized screens capture fine iron particles in the micron range
- 2. Vibration motors ensure effective and smooth flow of material through the
- 3. Rate of feed material is controlled.

- 1. Screen pitch can be selected for the best results.
- 2. Eight types of screens are available to achieve the best results.

CG is designed to get superior results from dry material.

It is difficult to separate iron fines with a grain size less than 0.1mm due to particle attraction and adhesion to the separator.

CG directs the magnetic flux to the center of the unit and enhances higher flux density without magnetic leakage. Vibration to filters ensures effective removal of iron during the cleaning process therefore improving screen flow rate.

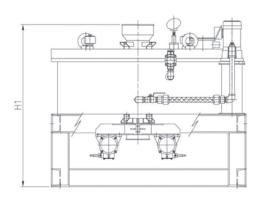


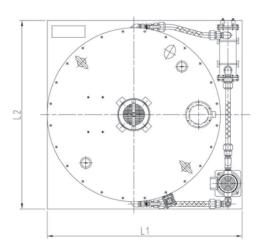
model												
Specifications			300-1	150H-1	250H-1	300H-1	150HH-1	250HH-1	300HH-1	150HHH-1	250HHH-1	300HHH-1
Magnetization power (kw)	0.49	0.68	0.81	2.17	2.9	3.3	4.12	5.39	6.09	6.11	8.1	9.53
Flux density (not screen)*		800GAUSS		1	,700GAUS	S	2	,400GAUS	S	3	3,300GAUS	S
Flux density (on the screen) *2	6,000	6,500	6,500	11,500	11,500	11,000	13,500	14,500	13,500	15,500	16,000	15,500
Number of screens*3	13	11	11	15	13	13	18	16	16	20	17	17
Weight(kg)	300	400	450	800	1,200	1,300	1,500	1,700	1,900	2,000	2,500	2,800

*3.Maximum number when setting standard screen.

External dimensions of major equipment

Model	L1	L2	H1
CG-150HHH	1,350	1,400	1,090
CG-250HHH	1,500	1,550	1,090
CG-300HHH	1,550	1,600	1,080



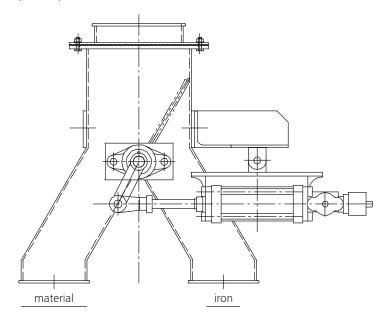


The magnetic flux density in the above table is the measured value or analytical value measured when the coil is at room temperature. *1.Magnetic flux density with no elements. (Maximum value)

*2.Maximum magnetic flux density when using standard screen. (Analysis value) There is a weakness depending on the place to measure.

$\mathbf{AT\text{-}CG}\left(\mathbf{Automated}\ \mathbf{dumper}\ \mathbf{system}\right)$

Model AT-CG can be combined with a material feeder, an automated CG iron-powder release system and a timer to achieve a repeatable automated operation process at the desired interval.





Dumper model:PowChange (PC-MA)



Electromagnetic Separator Model: CG-X (High magnetic force type)

- 1. Magnetic Field (With screen set) over 18,000 gauss.
- 2. Oil Controller improves cooling ability.

Specifications

model	CG-X						
Specifications	150X-1	250X-1	300X-1				
Magnetization power (kw)	13.4	17.5	19.7				
Flux density (not screen) *1	6,000GAUSS						
Flux density (on the screen) *2	18,500	19,500	18,500				
Number of screens*3	20	17	17				
Weight (kg)	3,000	3,800	4,300				


The magnetic flux density in the above table is the measured value or analytical value measured when the coil is at room temperature.

- *1.Magnetic flux density with no elements. (Maximum value)
- *2.Maximum magnetic flux density when using standard screen. (Analysis value) There is a weakness depending on the place to measure.
 *3.Maximum number when setting standard screen.



Screen

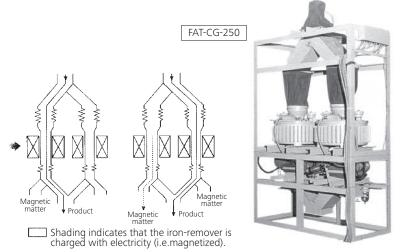
- ① Standard screen:interval 5mm,7mm,10mm,12mm,15mm,20mm
- ② Honeycomb screen: Up to 75 pcs can be set. Patent number; 5671755
- 3 Ball type
- *It is also possible to select various magnetic elements.

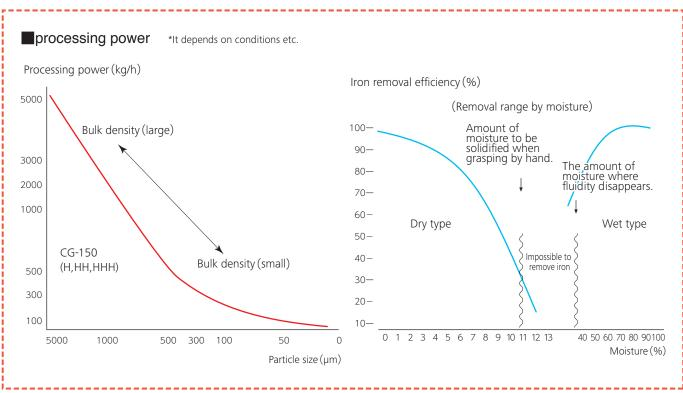


Continuous type FAT (with Feeder and Iron-Powder Dumoer)

Two units can be installed side by side and operated continuously for use in continuous processing lines or when the material contains large quantities of iron powder and the attracted iron powder must be released frequently. An automated feeder is attached atop the magnetic separator CG, and a timer is set to a desired time to alternate the material flow to one of the two units for staggered iron removal. The iron powder is automatically released by the iron-powder dumper attached at the bottom of the CG.

Two CG units are placed Side by side to alternately remove/release the iron for continuous operation. This method is suitable for continuous processing lines that handle materials containing large quantities of iron.





Electromagnetic Filter Model: CS

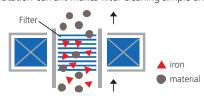
Fine Iron Powder Separation from Any Type of Wet Materials!!

Model CS is designed to separate fine iron powder in wet

materials by electromagnetized filters. It can handle relatively high temp. materials and also slurries.

Fine iron powder can be removed by passing through multiple high efficiency magnetic filters (picture below) Also, the pitch size of magnetic filter can be changed for best results.

Turning off the excitation current makes filter cleaning simple and easy.





model	CS		CS-H		CS-HH		CS-HHH					
Specifications	150-1	250-1	300-1	150H-1	250H-1	300H-1	150HH-1	250HH-1	300HH-1	150HHH-1	250HHH-1	300HHH-1
Magnetization power (kw)	0.49	0.68	0.81	2.17	2.9	3.3	4.12	5.39	6.07	6.11	8.1	9.53
Flux density(not screen)*1		800GAUSS		1	,700GAUS	S	2	,400GAUS	S	3	3,300GAUS	S
Flux density (on the screen) *2	8,000	7,400	7,000	10,500	10,000	9,900	11,000	11,000	11,000	12,000	12,000	12,000
Number of screens*3	27	27	27	32	32	32	37	37	37	41	41	42
Weight(kg)	300	400	450	800	1,200	1,300	1,500	1,700	1,900	2,000	2,500	2,800

- The magnetic flux density is at room temperature.

 *1. Magnetic flux density with no elements (Maximum value)

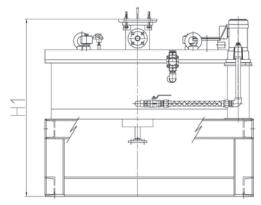
 *2. Maximum magnetic flux density when using the standard filter. (Analysis value) There is a weakness depending on the measurement point.
- *3. Maximum number with standard filter.

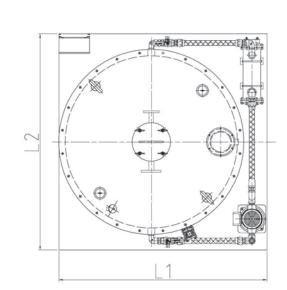
- ① Standard filter: Regular, Large, XL
- *It is also possible to select various magnetic elements.



External dimensions of major equipment.

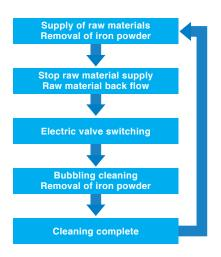
Model	L1	L2	H1
CS-150HHH-1	1,350	1,400	1,150
CS-250HHH-1	1,500	1,550	1,150
CS-300HHH-1	1,550	1,600	1,140





With automatic cleaning device (Type:AT-CS)

Automatic wash-out of captured iron contaminate.



Continuous processing is possible by using two units in parallel. (Type:FAT-CS)



Highest Grade Electromagnetic Filter Model:CS-X

Best separation results for weak magnetic material and find iron powder!!

- 1. Magnetic metal of several microns can be removed.
- 2. Improved cooling efficiency.
- 3. Automatic washing option available.
- 4. Optional chiller unit suppresses current reduction.

- 1. Magnetic elements selected according to application.
- 2. Regular, Large, XL and Ball type filters available.

	Model	CS-X					
Specifications		150X-1	250X-1	300X-1			
Magnetization p	oower (kw)	13.4	17.5	19.7			
Flux density (not	screen)*1	6,000GAUSS					
Flux density (on t	the screen) *2	20,000GAUSS					
Number of scree	ens ^{*3}	41	41	42			
	L1	1,450	1,600	1,650			
Size	L2	1,570	1,800	1,900			
	H1	1,250	1,300	1,300			
Weight (kg)		3,000	4,000	4,500			



* Optional customs paint is available.

The magnetic flux density is at room temperature.

- *1. Magnetic flux density with no elements (Maximum value)
 *2. Maximum magnetic flux density when using the standard filter. (Analysis value) There is a weakness depending on the measurement point.
 *3. Maximum number with standard filter.

Filter screen

Filter screen types are usually selected to maximize the magnetic separation capability; however, the screen pitch and quantity can be adjusted based on the material.

There are 3 types of standard screens.

The standard SUS430 screen enhances corrosion resistance and separation capability. Additionally anti-corrosion and friction reduction processes can be added to the screens.



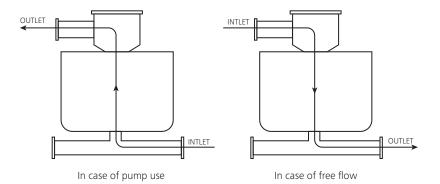


Example of use

The material can flow from the top to the bottom, but it can also be configured for bottom to top flow for greater efficiency.

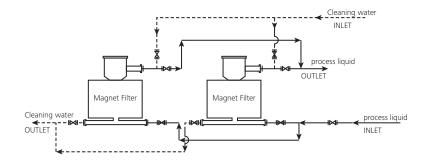
It can be installed into the existing process line without needing additional pump pressure.

Complete filter cleaning requires switching off the power and removing the screen for water or pressure cleaning.



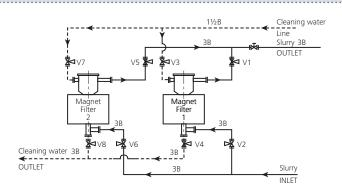
Continuous Process

Filtered iron particles will clog the screens. Therefore, proper time setting for cleaning or having multiple unit layout will result maximum efficiencies.



Full Automation

A combination of timer and automated valve, or a combination of pressure switch and automated valve by using pressure difference of clogging can be used to set up fully automated process.



Iron Oxide

There are 3 kinds of iron oxide and its magnetic flux density.

Symbol	Crystal Structure	Magnetic Sensitivity	Magnetism (Gauss)
Feo	α	Undetectable	10,000~20,000G
Fe ₂ O ₃	β	Difficult	10,000G
Fe ₃ O ₄	γ	Good	500~1,000G

Comparison list of magnetic sensitivity on mineral substances

Material	Sensitivity	MATERIAL	Sensitivity
Iron	100	Chlorargyrite	.28
Magnetite	40.18	Argentite	.27
Franklinite	35.35	Orpiment	.24
Leucite	17.50	Pyrite	.23
Silicone	17.42	Sphalerite	.23
Pyrrhotite	15.43	Molybdenite	.23
Ilmenite	11.67	Apatite	.23
Biotite	8.90	Bornite	.22
Garnet	6.68	Willemite	.21
Wolframite	5.68	Tetrahedrite	.21
Hematite	4.64	Scheelite	.15
Limonite	3.21	Talc	.15
Chromite	3.12	Arsenopyrite	.15
Pyrolusite	2.61	Magnesite	.15
Ryodechrosite	1.93	Chalcopyrite	.14
Siderite	1.82	Cassiterite	.13
Corundum	1.40	Gypsum	.12
Manganite	1.36	Fluorite	.11
Rutile	.93	Zincite	.10
Platinum	.76	Chalcocite	.09
Dolomite	.57	Cuprite	.08
Calamine	.51	Orthoclase	.05
Quartz	.40	Crolite	.05
Cerussite	.30	Galena	.04

Nippon Magnetics, Inc. http://www.nmi-jpn.com

■ Head Office/Factory Soira 716-2, Kitatani, Dazaifu-city, Fukuoka 818-0114

TEL: 092-922-7161 FAX: 092-922-7162

mail: info@nmi-jpn.com

■Tokyo Sales Office 3F Tabata Fukuda Bldg., 1-7-3 Higashitabata,

Kita-ku, Tokyo 114-0013 T E L: 03-3895-6271 FAX: 03-3895-8456

mail * tokyo@nmi inn com

mail: tokyo@nmi-jpn.com

■Osaka Sales Office 3F Shin-Osaka Ekimae Wakow Bldg., 7-6-12 Nishinakajima,

Yodogawa-ku, Osaka 532-0011

TEL: 06-6304-6668 FAX: 06-6304-6485

mail: osaka@nmi-jpn.com

■Nippon Magnetics USA, Inc. 20695 S. Western Ave., Suite 236

Torrance, CA 90501, USA (310) 533-8290 Phone (310) 533-8295 Fax

To order NMI products: